




1



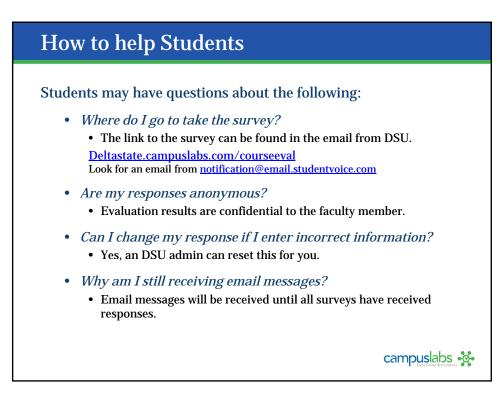
Student Email
From: Dr. Ann Lotven Course Evaluations now Available Reply: mbehrens@deltastate.edu
Dear Mignon, You are being asked to complete an online faculty/course evaluation for one or more of your Fall 2011 courses. By clicking on the link below you will be taken to a list of courses for which you have evaluations to complete. Click on the title of the course to access the evaluation. Each course evaluation should take no longer than 10 minutes to complete and will be available until December 16, 2011. Your responses are confidential, and will be collected by the Office of Institutional Research and Planning at Delta State University via a third party provider, Campus Labs. All student responses will be summarized and reported to your faculty after the term is over and the grades posted. [INSTRUCTIONS] Thank you for your participation. If you have any questions, please contact the Institutional Research and Planning Office at ir@deltastate.edu. Sincerely, Dr. Ann Lotven Provost Delta State University
campuslabs

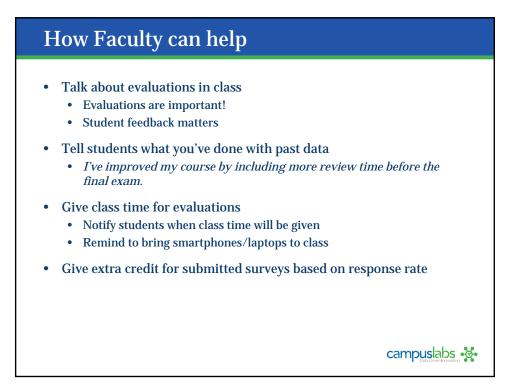


• Str	udents v	vill see F	valuations:		
			vuluutons.		
•	In Prog				
	• Eva	ls are save	d when the next page is :	elected	
•	Not Sta	rted			
•	Comple	eted 🧹			
	compre	·			
DE	TA STATE				
DE UN	LTA STATE	٨			
UN	IVERSITY A		for you to complete for 2010 Spring Semes	er:	
UN	following is a lis	t of the evaluations			
UN	following is a lis Subject	t of the evaluations Catalog	Title	Instructor	
UN	following is a lis Subject MATH	t of the evaluations Catalog 303	Title Calculus	Instructor Melissa Faculty	
UN	following is a lis Subject	t of the evaluations Catalog	Title Calculus Basic Writing	Instructor Melissa Faculty Andrea Faculty	
UN	following is a lis Subject MATH ENG FIN	Catalog 303 100 280	Title Calculus Basic Writing Corporate Finance	Instructor Melissa Faculty Andrea Faculty Andrea Faculty	
UN	following is a lis Subject MATH ENG	t of the evaluations Catalog 303 100	Title Calculus Basic Writing Corporate Finance Working Capital Management	Instructor Melissa Faculty Andrea Faculty	
UN	IVERSITY following is a lis Subject () MATH ENG FIN Y FIN	Catalog 303 100 280 330	Title Calculus Basic Writing Corporate Finance	Instructor Melissa Faculty Andrea Faculty Andrea Faculty Timothy Faculty	

Evaluation Form											
DELTA STATE											
NIVERSITY											
Complete											
uestions 1 - 6											
ease indicate your level of agreement with the following stat	ements:										
	Strongly a	gree Agree									
		Agree	Neither agr	ee nor disag	ree						
				Disagree	Strongly di						
	5	4	3	2	1	N/A / Not observed					
he course objectives were stated clearly in the course yllabus.	0	0	Õ	Ô	O	©					
The syllabus defined academic and/or clinical expectations f the student for successful course completion.		O		O		©					
he textbook for this course was used.		O		\odot		0					
The textbook for this course was used.		0		0		0					
The textbook for this course was useful.											
		O		0		0					



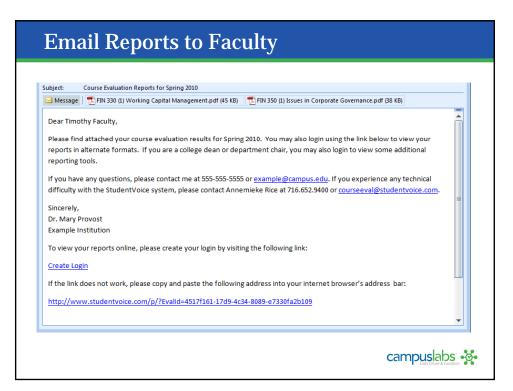




Reporting


- Reports will be published to faculty by the DSU admin on December 20th at 3pm
- Three reports available to faculty:
 - Summary Report
 - Detailed Course Section Report
 - Comment Report
- Summary & Comment reports can be attached as PDFs in emails
- Faculty may create their own reports through the Custom Report wizard

campuslabs •



Course Section Report Exam	ole										
The comparison segment is highli		are made with respe	ect to it.								
	tructor's mastery of the :			vas:							
Graph											
				Mean	Difference	Std Dev	N	Top 2	Bottom 2	Ran	
-	Course Se	ection		1.58		0.82	48	2.08%	89.58%		
	Course Av	erage	0.10	0.65	25	0.00%	92.00%				
	Department Av	erage	-0.62	1.64	5	20.00%	80.00%				
	College Av	erage		1.93	-0.35*	0.96	61	4.92%	72.13%		
	Institutional Average			1.85	-0.26	0.96	52	5.77%	78.85%		
				1.90 2.20		* 8	dicat	es statistica	al significance	, p<.05	
1	Course Section	Course Averag	Course Average		College	Average	Institutional Average				
1 Outstanding	56.25%		60.00%	40.005	6	4	0.98%	6 44.23			
2	33.33%		32.00%	40.001	•	3	1.15%			34.62	
3 Average	8.33%		8.00% 0.00%				2.95%	6	15.381		
4	0.00%		0.00%	0.005	% 3.281			% 3.85			
5 Below average	2.08%		0.00%	20.001	6		1.64%			1.92	
Total Respondents	48		125	61	5		2561	·		51	

Back					🔁 PDF	Exc
PSYC 225 (01): Social Psychol Psychology (II): 408/40) Acker, Michele Autumn 2010 Response Rate: 68.18% (15 respondent						
Question	Segment	м	SD	N		
Please indicate your level of	This Section	4.47	0.52	15		
agreement with the following	Psychology	4.47	0.85	209		
statements: - Overall, I am having a worthwhile experience with this	Arts & Sciences	4.14	1.10	2803		
course.	Institution	4.13	1.10	6259		
Please indicate your level of	This Section	4.47	0.52	15		
agreement with the following statements: - Overall, this is a valuable	Psychology	4.53	0.79	209		
statements: - Overall, this is a valuable course.	Arts & Sciences	4.22	1.04	2806		
1774001000	Institution	4.20	1.05	6264		
Please indicate your level of	This Section	4.47	0.52	15		
agreement with the following statements: - Overall, I would	Psychology	4.47	0.85	208		
ecommend this course to other	Arts & Sciences	4.08	1.15	2793		
students.	Institution	4.09	1.15	6231		





Please indicate your	level of agreement v	with the following	statemer	nts regard	ine this co	urse: - C	ours	e obie	tives we	re clea	rly stated on the
syllabus.	and a state of the second second		Color Incolores	an a		1993-1993 (C	ar en de				
Graph											
				Mean	Difference	Std Dev	N	Top 2	Bottom 2	Rank	
College of Business - 2	010 Spring Semester 📕			3.36		1.21	499	54.55%	36.36%		
Accounting -	2010 Spring Semester			2.00	1.36	1.01	150	23.00%	59.65%		
Economics -	2010 Spring Semester			5.00	-1.64	1.06	112	82.50%	0.00%		
Finance -	2010 Spring Semester			3.14	0.22	1.21	79	42.86%	42.86%		
Legal Studies -	2010 Spring Semester)	4.00	-0.64	0.98	52	70.05%	0.00%		
Management -	2010 Spring Semester			4.00	-0.64	1.31	106	71.15%	0.00%		
		2.71 3.48	4.24 5								
	College of Business - 2010 Spring Semester	Accounting - 2 Spring Seme		Economics - Spring Sen		ance - 201 S	0 Spri emes		egal Studies Spring St		Management - 20 Spring Semest
5 - Strongly Agree	18.18%	0.	00%	10	0.00%		14.29	1%		0.00%	0.00
4 - Agree	36.36%	23.	25%	7	2.87%		28.57	.%		70.05%	71.15
3 - Neutral	9.09%	40.	50%		3.15%		14.29	1%		10.00%	8.35
2 - Disagree	16.30%	15.	00%		8.00		42.86	1%		2.00%	4.00
1 - Strongly Disagree	8.00%	35.	00%		0.00%		7.50	1%		0.00%	0.00
No Response	0.00%	0.	00%		0.00%		0.00	1%		0.00%	0.00
Total Respondents	499		150		112			79		852	1

